

Time to Talk

Charlotte Fawbert – Early Years Leader and SLE

Jon Queralt – Associate Head and Special Needs Coordinator



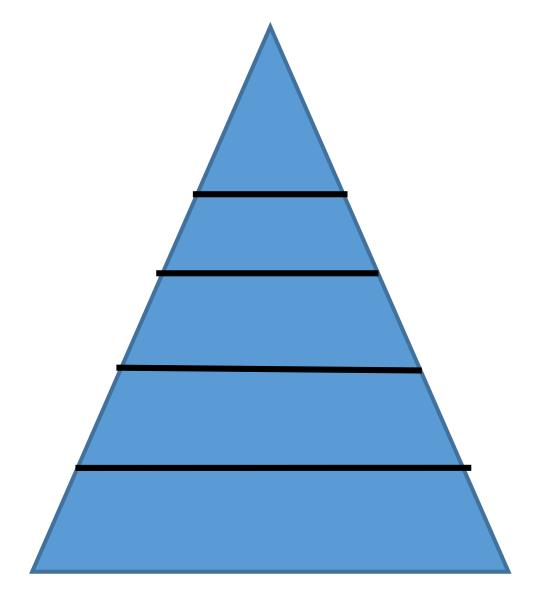


Why you are here.

DID YOU KNOW



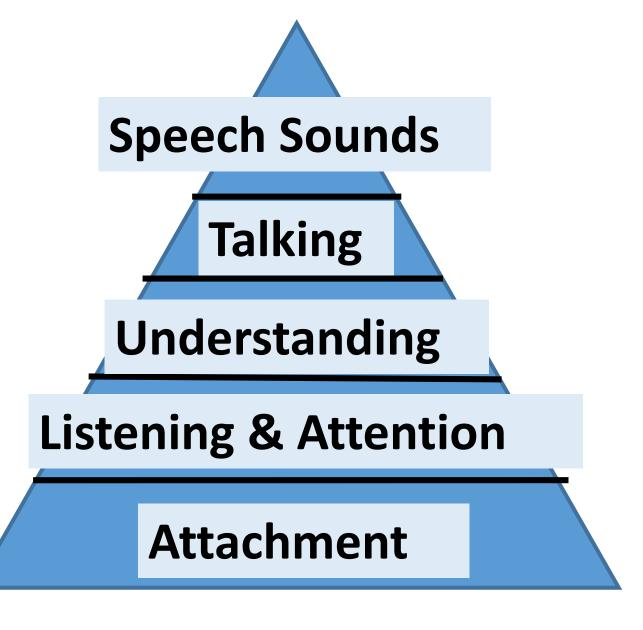
Parents who just talk as they go about their daily activities expose their children to 1000-2000 words every hour.



Communication Pyramid

Can you put these skills in order of development when learning to talk?

- 1 Understanding I can make a link between objects and their names.
- 2 Talking I can use words with meaning.
- 3 Listening and attention I need to be able to focus on specific stimuli so I can learn.
- 4 Attachment I need to be motivated and interested in others.
- 5 Speech sounds My words are understood by other people.



Communication Pyramid

Communication and Language

The development of children's spoken language underpins all seven areas of learning and development. Children's back-and-forth interactions from an early age form the foundations for language and cognitive development. The number and quality of the conversations they have with adults and peers throughout the day in a language-rich environment is crucial. By commenting on what children are interested in or doing, and echoing back what they say with new vocabulary added, practitioners will build children's language effectively. Reading frequently to children, and engaging them actively in stories, non-fiction, rhymes and poems, and then providing them with extensive opportunities to use and embed new words in a range of contexts, will give children the opportunity to thrive. Through conversation, story-telling and role play, where children share their ideas with support and modelling from their teacher, and sensitive questioning that invites them to elaborate, children become comfortable using a rich range of vocabulary and language structures.

- The Educational Programmes are Statutory and set out activities and experiences for children (see your copy of it)
- There are two Early Learning Goals for this: (see your copy)
 - 1) Listening, Attention and Understanding
 - 2) Speaking

What we do:

- Carry out training to our new parents in July each year
- Carry out WellComm screening in September and March
- Refer to speech and language/give resources to parents
- 'Match and add' is a key aim daily within our provision

A closer look at Communication and Language

COMMUNICATION AND LANGUAGE

By the end of Foundation Stage I can...


Use different parts of speech in my talk Give reasons Speak in full sentences Express opinions, feelings and ideas Participate in discussions Ask questions Take turns in conversation Retell in sequence Describe and explain Use a range of vocabulary Use tenses and conjunctions in my talk

Well Comm





48-59 months



48-59 months



48-59 months



48-59 months

WellComm Score Sheet Section 8 (48–59 months)

Child's Name			
Date of Birth	Age (months)	Gender	M/F
Ethnicity		Date	

	What the child understands	Yes/No (//x)
1	Can the child understand 'when' questions?	
2	Can the child sort the pictures into the correct categories?	
3	Can the child understand the concept 'after'?	
4	Can the child understand the target sentence?	
5	Can the child understand the concept 'either'?	

	What the child uses	Yes/No (✓/x)
6	Can the child use the prepositions 'in front' and 'behind'?	
7	Can the child use the emotion words 'angry' and 'scared'?	
8	Can the child answer 'why' questions correctly?	
9	Can the child remember and copy what you say?	
10	Can the child use the correct word ending (e.g. '-est')?	

Total Score (0-10):	
Code (Green/Amber/Red): Please refer to 'Score Guide' below.	
\	

Enter the Section (1-9) on which the child scored 'Green'. Only complete on the Score Sheet that corresponds to the child's age. For data collection only. Section:

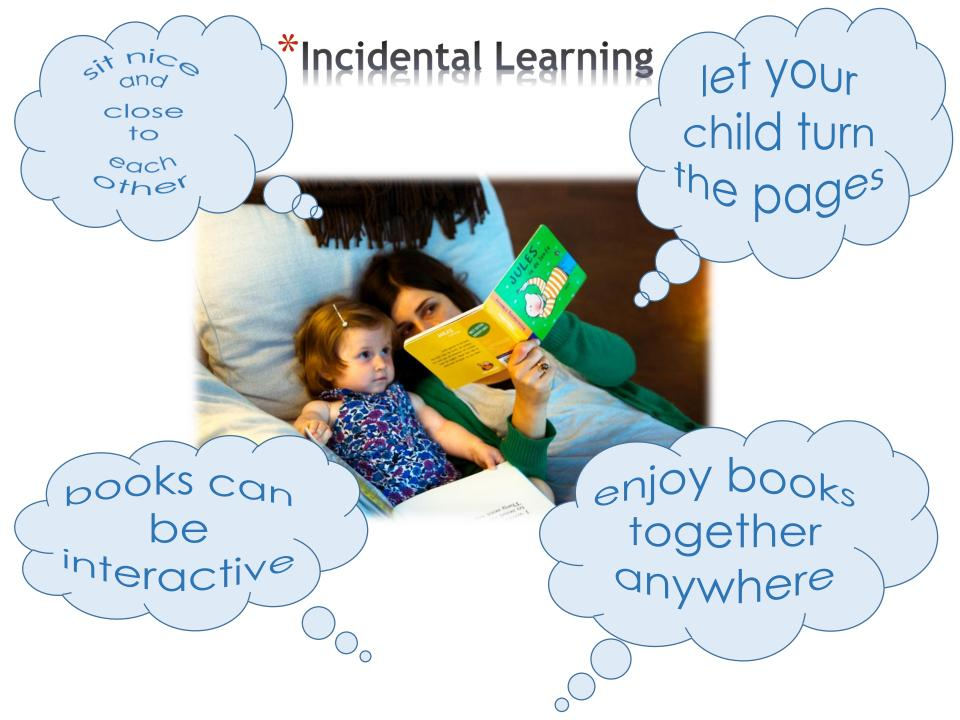
Action:

N.B. Use your own knowledge of the child as well as their WellComm code to make a decision regarding what to do next.

Score Guide			
	Score	Code	
	8-10	Green	
	6-7	Amber	
	0-5	Red	



Targeted support



"Children are made readers on the laps of their parents."



use lots of sound effects and funny voices



Woosh







Squeak squeak

boowhit! toowhoo!

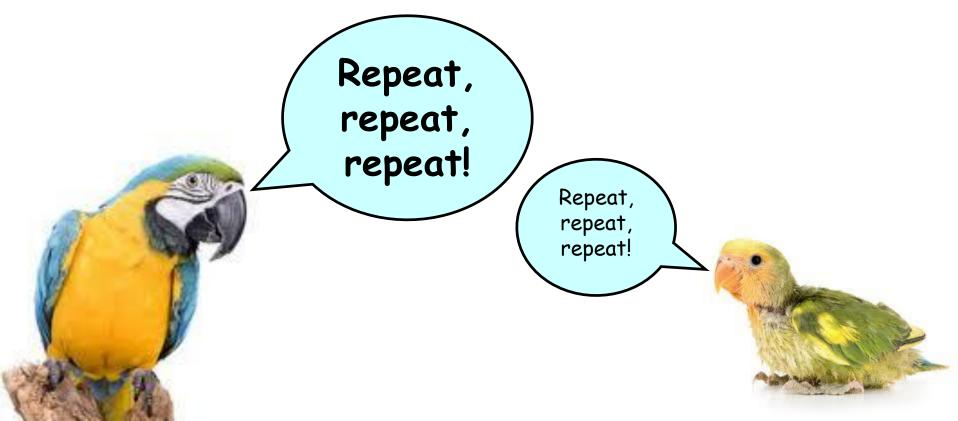


woof woof

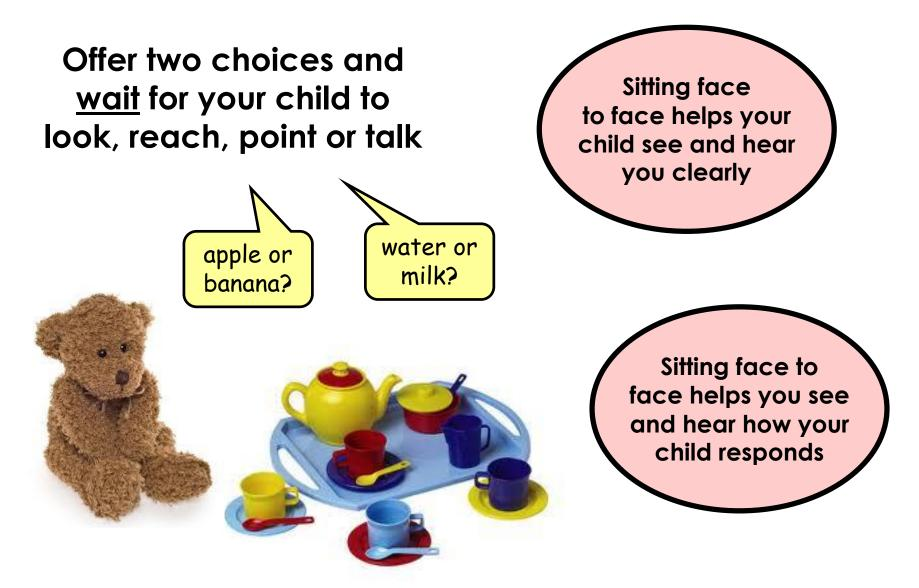


Top Tip

Children learn through repetition. They usually need to hear words lots of times to remember them.



Let's have a tea party



Sit face to face to help me learn to choose







top tip

add new words



dirty wet mucky

clean dry tidy





Talk at tea-time

Mealtimes are great for chatting about your day



Family meals are important for lots of different cultures — whatever is on the menu!



Eating
together helps
children learn
to be sociable
and to try new
foods

Sit face to face – reduce distractions as much as you can







Phones, radio and tv in the background can make it difficult for children to concentrate

Inside, outside, holiday





Chatter Bags and the Library

This week we are thinking about school readiness!

This information is not intended to overwhelm you, but we wanted to give you ideas of things you can be thinking about at this time, and possibly supporting your child with.

PACEY have some great resources for thinking about school readiness. Take a look at their parent guide as well as the rest of the information on their website here: https://www.pacey.org.uk/working-in-childcare/spotlight-on/being-school-ready/

School readiness

Webinar: Speech and Language Provision

There is a special educational needs and disabilities webinar on 19 July at 1pm. This free session for parents and carers will provide a better understanding of the different levels of speech and language therapy support in Warwickshire and how to access this for your child. You'll also have the chance to share feedback on the current provision, helping to inform future support.

Register for your place at: https://bit.ly/SpeechLanguageProvision

Speech and language provision

Any Ques

